



bacterial build-up, which increases both water and electricity

WHY OWN A HEATED TOWEL RAIL

After experiencing the pure pleasure of having a dry towel every morning,

with that comforting touch of warmth, you will never want to give it up.

Typically, used bath towels should be washed after every use to reduce

consumption. The smart alternative is to use a Bathroom Butler heated

towel rail to dry your bath towels after every use, which means saving

water and electricity with less washing.

space, trap heat and hygienically dry.

Use less water, Save on electricity

Look After Yourself

A design feature that uses less wall space Creating a central feature in your bathroom with the simple beauty of a

heated towel rail won't take as much space as you may have thought.

air dry, a towel on a heated towel rail should be folded twice to save

While towels on non-heated rails should be completely unfolded to try

Hygienically Dry Germs and bacteria build up on your bath towels when they don't dry

Energy Efficient Bathroom Butler heated towel rails use Dry Element Technology or DET which ensures quicker heat up times, reaching optimum temperature

within 10min. With the wattage of the average size heated rail being the

same as a single light bulb, they don't cost much to run either.

properly, causing a damp musty smell. Drying your towel on a Bathroom

Butler heated towel rail reduces the bacterial load by up to 90%, making

that after shower stretch for your hygienically dry towel a simple pleasure.

COMPLETE CONTROL AT





SEE THE SAVINGS THE ULTIMATE

The Total Digital Control (TDC) Timer is a state-of-the-art digital

control that can be programmed to run automatically in different

Features: 4 On/Off programs in a 24hr period • Temperature

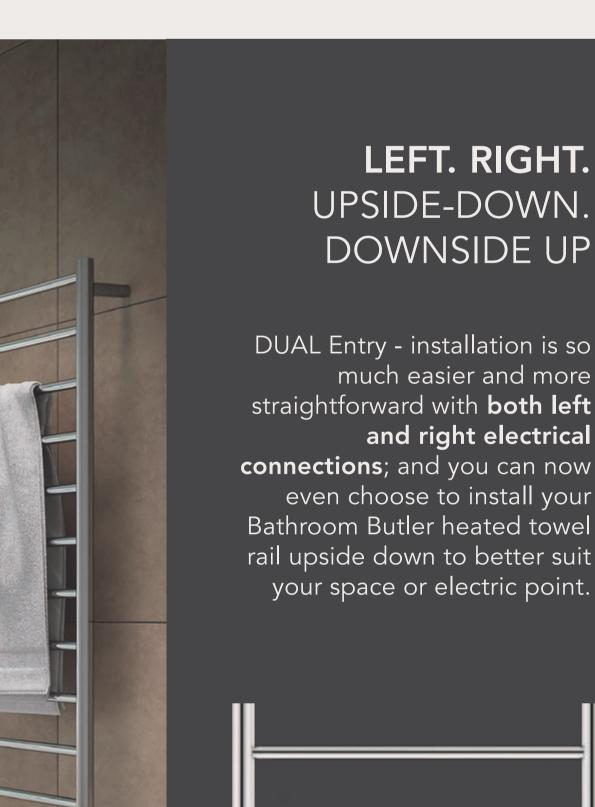
Adjustment • 4 Modes of operation • Screen Auto-Lock • One

real difference it makes on your power consumption.

button push - QUICK RUN • 24hr Clock

modes of operation for up to 75% savings on running costs. See the

ADDITION



THE **PERFECT MATERIAL** CHOICE Our heated towel rails are manufactured from **GRADE** 304 Stainless Steel which is

the perfect choice material

anti-corrosion properties

prevent rusting, flaking,

chipping, peeling and

staining. GRADE 304

Stainless Steel is also

non-porous and hygienic, it

does not collect bacteria or

algae and it is easy to clean.

for the bathroom. Its inherent

ADVANCED

TECHNOLOGY

Dry Element Technology, also

and provides un-paralleled

Direct Intelligent Heating,

known as **DET** is the pioneering

technology for heated towel rails.

benefits such as RAPID Heating,

Controller Options and DUAL

Entry electrical connections.

It works effectively in drying towels

KEEPING TOWELS **DRY AND FRESH**

Be kind to yourself, put an end

having to reuse a damp towel.

Bathroom Butler heated towel

rails ensure consistently dry and

fresh towels all year round even

in humid, wet and cool climates.

to the unpleasant agony of



SWITCH UP YOUR BATHROOM

Colour, shine and durability in every product made, selected models are now available in different finishes. We use innovative techniques to bring you colour choice from polished stainless steel, brushed stainless steel to brushed

BATHROOM

BUTLER



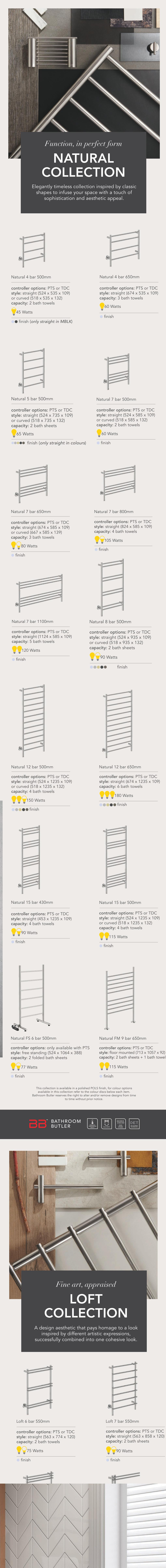


champagne gold and matt black. **MBLK** denotes The finish is timeless. Matt BLACK • **BGPH** denotes Brushed GRAPHITE •

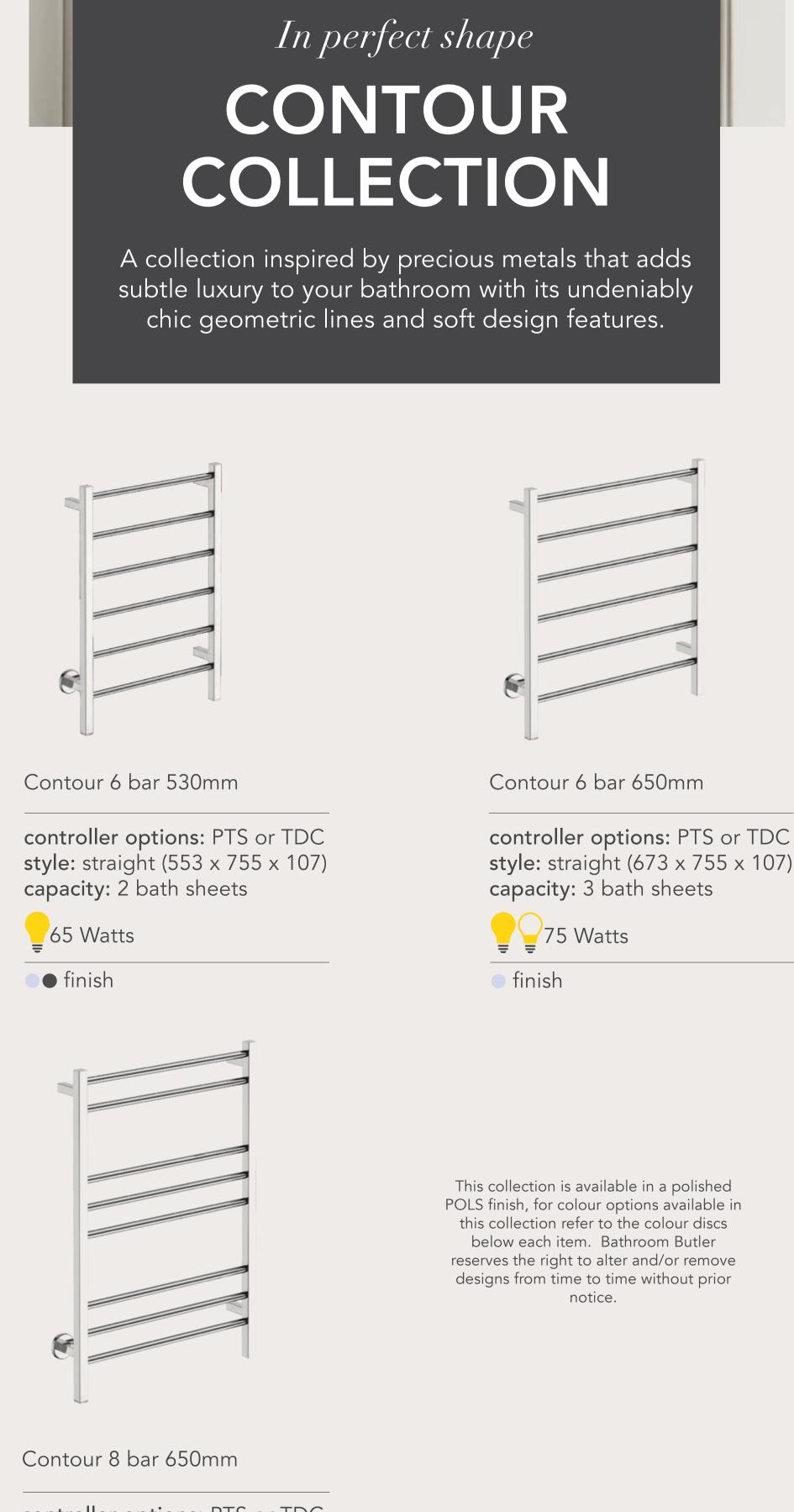
Notes: Due to various factors in printing process, the colour examples in the brochure may vary slightly to the actual colour of the product.



Discover beauty in every detail







BATHROOM

BUTLER





controller options: PTS or TDC **style:** straight (553 x 755 x 107)

capacity: 2 bath sheets 70 Watts finish



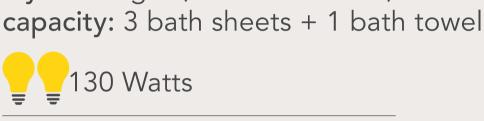
style: straight (673 x 955 x 107)

Cubic 8 bar 650mm

130 Watts finish

controller options: PTS or TDC







Cubic 6 bar 650mm

capacity: 3 bath sheets

This collection is available in a polished POLS finish, for colour options available in this collection refer to the colour discs below each item. Bathroom Butler reserves the right to alter and/or remove designs from time to time without prior notice.

90 Watts

finish

controller options: PTS or TDC

style: straight (673 x 755 x 107)



expressions, this model adds a natural focal point to

your bathroom.



AND RAPID HEATING

Dry Element Technology

Turn on the Heat

Edge 10 bar 500mm

126 Watts

finish

Turn it on or turn it off. It only takes 10 - 15 minutes for our

heated towel rails to reach optimum working temperature.

This is a feature called Rapid Heating and it makes it more

efficient to turn on and off. Reducing running costs by 60%.

(Fluid Filled)

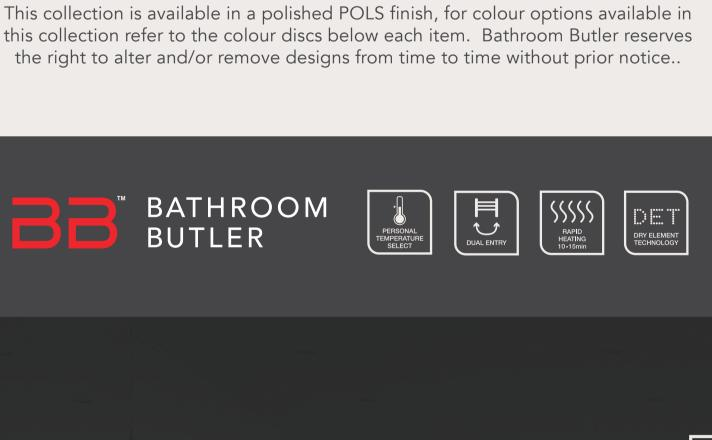
Wet Element Technology


controller options: PTS or TDC

style: straight (523 x 893 x 344)

capacity: 2 bath sheets + 2 bath

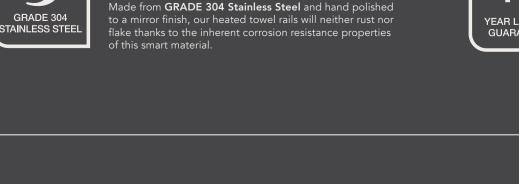
sheets on heated horizontal bars







Time



Smart materials



Smart manufacturing

All our Stainless Steel heated towel rails are covered by a 15 Year Limited Guarantee against all material

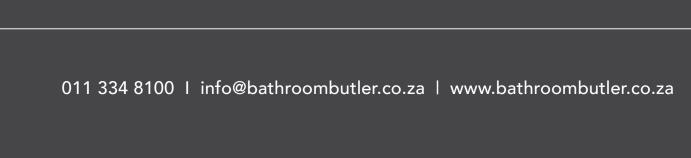
and manufacturing defects. Our replaceable heating

elements are covered by our five year limited

for one year.

f o p

guarantee and both controllers are guaranteed



BATHROOM BUTLER

Smart design