

The Problem

Loose, wobbly bathroom accessories.



The Cause

Traditionally bathroom accessories were attached to the mounting using set screws, which had to be retightened regularly to keep the accessory in place.



The Solution

Bathroom Butler bathroom accessories. We have developed an innovative mounting system called RIGID Loc to ensure bathroom accessories don't come loose or wobble free on their mounting.

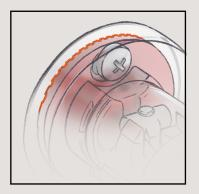
### RIGID LOC – **DESIGN MEETS INNOVATION**

We have developed an innovative mounting system called RIGID Loc to ensure bathroom accessories don't come loose or wobble free on their mounting. (SA Patent 2012/05046)



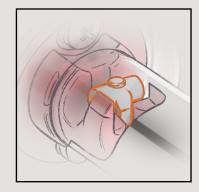
### ENGINEERED DOWN TO THE FINEST DETAIL

Firmly secured to the mounting, the unique RIGID Loc mounting pulls the accessory firmly against the cover plate and locks it securely in place.



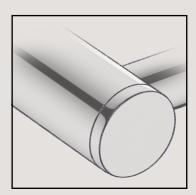
#### **Prevents Movement**

The gripping ribs along with the adhesive template help prevent movement even on ultra-smooth surfaces.



#### **Secure Mount**

As the screw tightens the t-barrel slides down the mounting locking the bathroom accessory securely in place.



**GRADE 304 Stainless Steel** 

100% Recyclable, rust and flake free, durable and easy to maintain.

## 19 YEARS OF **DESIGN INNOVATION**

Established in South Africa, Bathroom Butler is a family owned business that has been manufacturing bathroom accessories for over 19 years. With our underlying passion for innovation, we are driven to constantly evolve to surpass market expectations and have been using smart materials such as GRADE 304 Stainless Steel in combination with sustainable design to produce top end heated towel rails and bathroom accessories that are as beautiful as they are functional.



# Function, in perfect form 8200 SERIES

A luxurious element to the bathroom space with its uniquely tapered design. These tapered edges add a distinct style to the round design which is perfectly suited to a classic or contemporary bathroom, offering clean lines and an overall elegant finish.





paper holder type 1 Model: 8201



robe hook double Model: 8211



single towel rail Model: 8270, 430mm Model: 8272, 650mm Model: 8275, 800mm Model: 8278, 1100mm



paper holder type 2 Model: 8202



shower rack 330mm Model: 8220



double towel rail Model: 8282, 650mm Model: 8285, 800mm Model: 8288, 1100mm



paper holder type 2 + flap Model: 8203



glass shelf 330mm Model: 8225



toilet brush + holder Model: 8238



paper holder spare Model: 8204



soap rack Model: 8230



Model: 8240



robe hook single Model: 8210



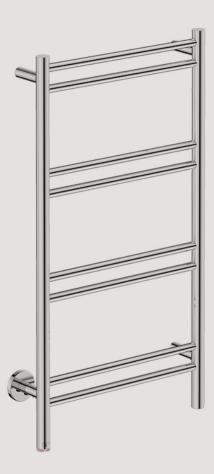
glass tumbler + holder Model: 8232





Complete the look with...
HEATED TOWEL RAILS

### NATURAL COLLECTION

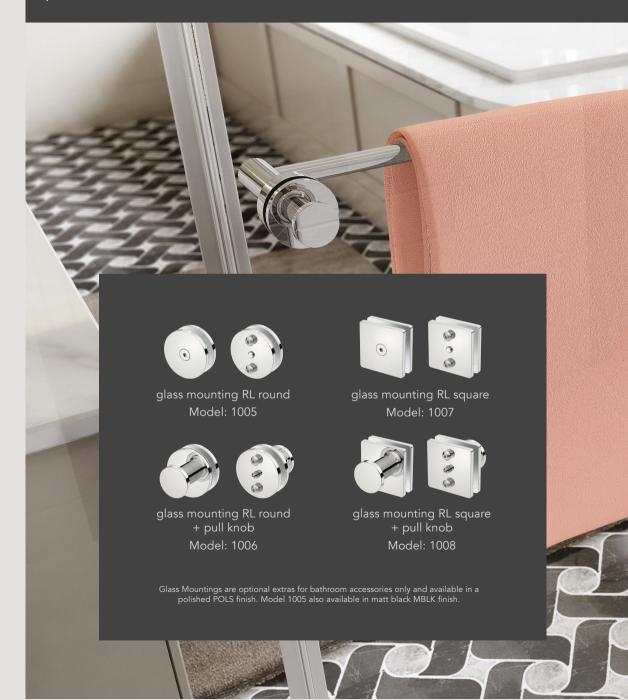


### HYGIENICALLY DRY

Bathroom Butler heated towel rails use Dry Element Technology or DET which ensures quicker heat up times, reaching optimum temperature within 10min. With the wattage of the average size heated rail being the same as a single light bulb, they don't cost much to run either.

### DESIGNED TO MAKE THE MOST OF GLASS

Secure and precise mountings for bathroom accessories on glass panels and shower doors.



Every detail well considered. Our products are made from one of the finest grades Stainless Steel, combined with flawless design. Meticulous engineering and years of perfecting resulted in the most effective bathroom accessories imaginable turning your bathroom into a space worth showing off.



Made from GRADE 304 Stainless Steel and hand polished to a mirror finish, our products will neither rust nor flake thanks to the inherent corrosion resistance properties of GRADE 304 Stainless Steel.



No More Loose Accessories. With our unique RIGID Loc Mounting System our bathroom accessories remain securely fitted on the wall.



All our stainless steel bathroom accessories with the RIGID Loc mounting system are covered by a 15 Year Limited Guarantee against manufacturing defects.







Smart design





Smart manufacturing









